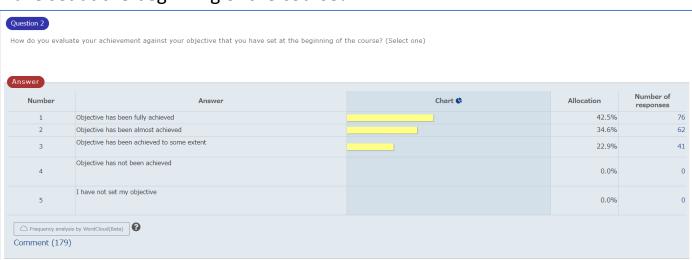
## Results of the questionnaire for the final real-time lecture "Reflection & wrap-up"

Q1: Which lecturer's outbreak room did you attend?

nswer				
Number	Answer	Chart 🔥	Allocation	Number of responses
1	2. Climate, Food, SDGs (Gicheha, JKUA)		30.2%	
2	3. Health and wellbeing (Kagendo, MUST)		15.6%	
3	4. Aquatic ecosystem (Fetahi, AAU)		0.6%	
4	5. Chilling of Fresh Food (Kaale, UDSM)		5.0%	
5	6. Entrepreneurship (Marwa, NM-AIS)		3.4%	
6	7.Crop-Livestock Integration (Akakpo,UG)		3.9%	
7	8.Poetry, Language, World (Igarashi, UU)		8.4%	
8	9. VR and AR technologies (Sato, UU)		9.5%	
9	10. Political Dynamics (Arjon, UU)		2.8%	
10	11.Conflict and Humanitarian (Fujii, UU)		3.9%	
11	12. Livestock Farming (Ikeguchi, UU)		0.6%	
12	13.Nudges change behavior(Itoigawa, UU)		12.3%	
13	14. Mushroom cultivation (Yokota, UU)		3.9%	

Q2: How do you evaluate your achievement against your objective that you have set at the beginning of the course?



77% with targets 'fully achieved' and 'almost achieved'.

Q3: Please indicate your satisfaction toward this lecture series.

Answer				
Number	Answer	Chart 🕏	Allocation	Number of responses
1	Fully satisfied		50.3%	Ġ
2	Satisfied		44.1%	7
3	Partly satisfied		5.0%	
4	Not satisfied		0.6%	

94% for 'fully satisfied' and 'satisfied'.

## Q4: Which of the SDG targets are you interesting in after attending this course?

swer				
Number	Answer	Chart	Allocation	Number o responses
1	SDG 1 No poverty		44.2%	
2	SDG 2 Zero hunger		55.8%	
3	SDG 3 Good health and well-being		51.9%	
4	SDG 4 Quality education		34.3%	
5	SDG 5 Gender equality		24.3%	
6	SDG 6 Clean water and sanitation		36.5%	
7	SDG 7 Affordable and clean energy		20.4%	
8	SDG 8 Decent work and economic growth		21.0%	
9	SDG 9 Industry, innovation, infrastructure		28.2%	
10	SDG 10 Reduced inequalities		18.8%	
11	SDG 11 Sustainable cities and communities		22.7%	
12	SDG 12 Responsible consumption, production		22.1%	
13	SDG 13 Climate action		41.4%	
14	SDG 14 Life below water		15.5%	
15	SDG 15 Life on land		20.4%	
16	SDG 16 Peace, justice and strong institutions		29.8%	
17	SDG 17 Partnerships for the goals		26.0%	

## Q5: Were you able to access the education materials and online zoom lectures?

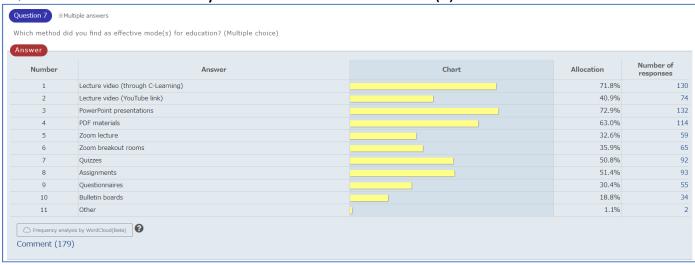
Question 5				
Were you able to	access the education materials and online zoom lectures? (Select one)			
Answer				
Number	Answer	Chart 🚯	Allocation	Number of responses
1	Yes		88.3%	158
2	Yes, with difficulty		7.8%	14
3	Partly		2.8%	5
4	No.		1.1%	

## Q6: Please indicate all the modes you had difficulty in accessing.

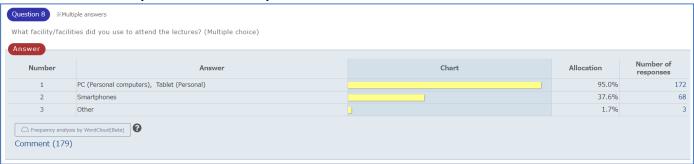
wer				
Number	Answer	Chart	Allocation	Number of responses
1	nothing		65.2%	
2	Lecture video (through C-learning)		11.0%	
3	Lecture video (YouTube link)		7.2%	
4	PowerPoint presentations		8.3%	
5	PDF files		2.8%	
6	Zoom lecture		10.5%	
7	Zoom breakout rooms		11.6%	
8	Quizzes		4.4%	
9	Assignments		3.9%	
10	Questionnaires		1.7%	
11	Bulletin boards		5.0%	
12	Other		1.7%	

65% of students said they did not experience any difficulties in accessing the system. Perhaps those students remained.

Q7: Which method did you find as effective mode(s) for education?

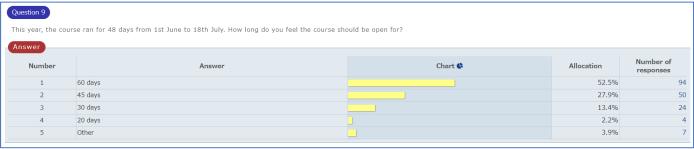


Q8: What facility/facilities did you use to attend the lectures?



95% of students use a computer or tablet

Q9: This year, the course ran for 48 days from 1st June to 18th July. How long do you feel the course should be open for?



Half of students chose 60 days